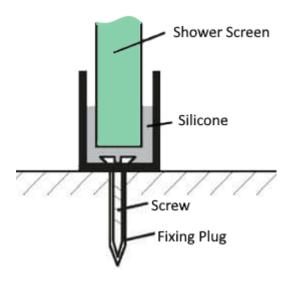
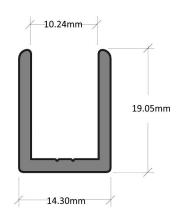
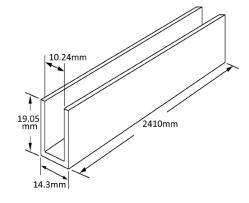
GLAZING CHANNEL DETAIL



PRODUCT ELEVATIONS







The Glass Warehouse, 51-55 Fowler Road, Hainault,

Tel: +44 (0)20 8500 1188 info@theglasswarehouse.co.uk www.theglasswarehouse.co.uk

NOTES / SPECIFICATION:

2400MM GLAZING CHANNEL FOR GLASS SHOWER SCREENS.

COLOUR OPTIONS:

- BRUSHED NICKEL
- MATT BLACK
- POLISHED ALUMINIUM
- · POLISHED BRASS
- · BRUSHED BRASS
- BLACK

SUITABLE FOR 8MM - 10MM GLASS SUPPLIED WITH PLASTIC PACKERS

ON SITE CUTTING AND DRILLING TO SUIT DESIGN NEEDS REQUIRED FIXINGS NOT INCLUDED

PRODUCT REF:	GCH09
DESCRIPTION:	TECHNICAL SPECIFICATIONS FOR 2400MM GLASS SHOWER SCREEN GLAZING CHANNELS.
DOCUMENT REF:	TGW-KH-GC-311024