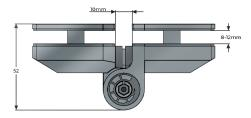


**REAR VIEW** 



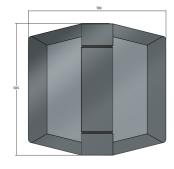
**INSTALLED SAFETY CAP** 



**TOP VIEW** 

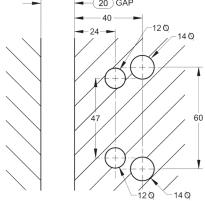


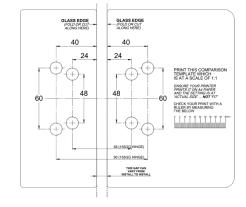
SIDE VIEW



**FRONT VIEW** 

## GLASS PREPARATION







## The Glass Warehouse, 51-55 Fowler Road, Hainault, Essex, IG6 3UT

Tel: +44 (0)20 8500 1188 info@theglasswarehouse.co.uk www.theglasswarehouse.co.uk

Copyright © - All Rights reserved

## **NOTES / SPECIFICATION:**

ALL HINGES COMPONENTS IN 2205 GRADE STAINLESS STEEL

RECOMMENDED FOR 8MM - 10MM GLASS. SUITABLE FOR GLASS UP TO 21MM.

AVAILABLE IN POLISHED STAINLESS STEEL, BRUSHED STAINLESS STEEL, AND MATT BLACK FINISHES.

GLASS MAX. WIDTH: 900MM GLASS MAX, HEIGHT: 1500MM GLASS MAX. WEIGHT: 45KG

PRODUCT REF:	155GG - 155GP / 155GS / 155GB
DESCRIPTION:	HINGE DIMENSIONS AND GLASS PREPARATION DETAILS.
DRAWING REF:	155GG - 155GP / 155GS / 155GB